

Presentation results Q1 2022



The content of this presentation is CONFIDENTIAL & PROPRIETARY. ALL Rights Reserved

What do we do?




We create innovative micro-electronic solutions for the best imaginable future

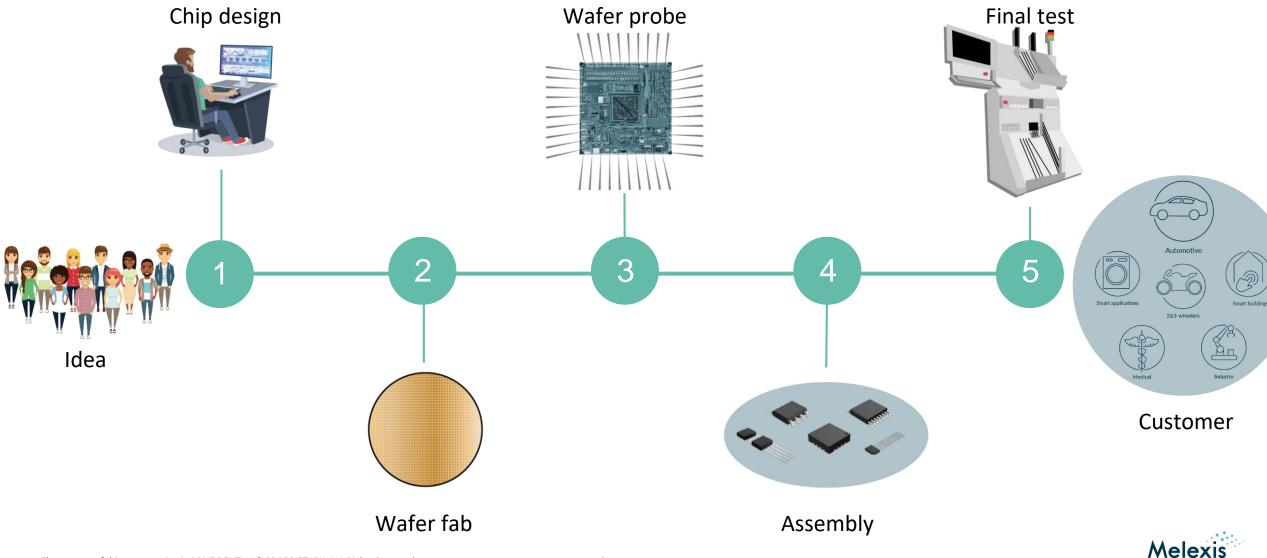




Common denominator: sensing & driving is everywhere




Process flow



INSPIRED ENGINEERIN

Melexis strategy





Leadership in sensing and driving solutions to our customers' advantage **Organic growth,** selective acquisitions



Approximately 1500 people on 3 continents



Sales & Applications

Belgium – Ieper, Tessenderlo Greater China – Shanghai, Shenzhen France – Grasse, Paris Germany – Erfurt, Dresden Japan – Yokohama USA – Detroit, San Jose South Korea – Seoul Switzerland - Bevaix

0

Manufacturing

Belgium – Ieper Bulgaria – Sofia France – Corbeil-Essonnes Germany – Erfurt Malaysia – Kuching

Research & Development

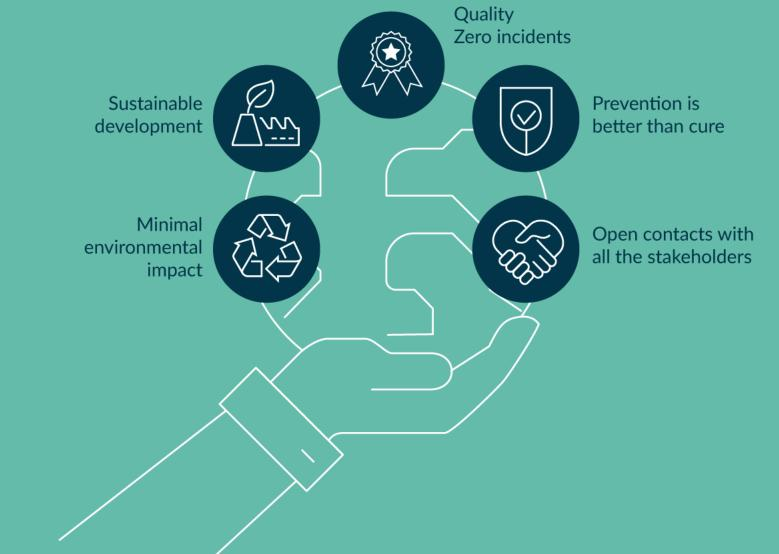
Belgium – Ieper, Tessenderlo Philippines – Manila Bulgaria – Sofia Switzerland - Bevaix France – Grasse, Paris Ukraine – Kiev Germany – Erfurt, Dresden, Düsseldorf





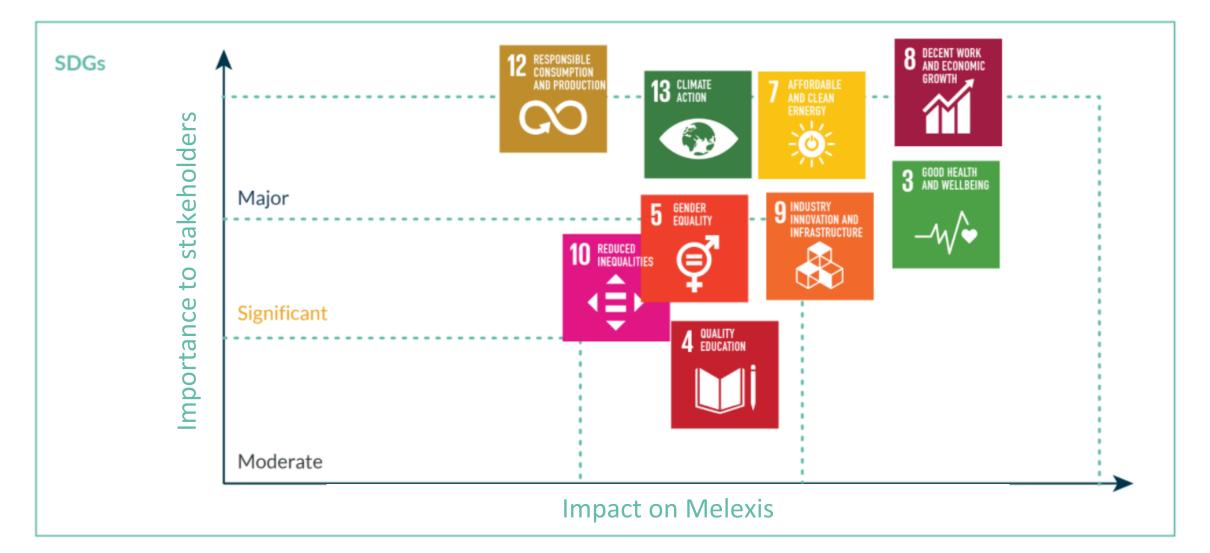
SUSTAINABILITY AT HEART

Our environmental policy is based on five principles



The content of this presentation is CONFIDENTIAL & PROPRIETARY. ALL Rights Reserved.

Sustainable Development Goals (SDGs)



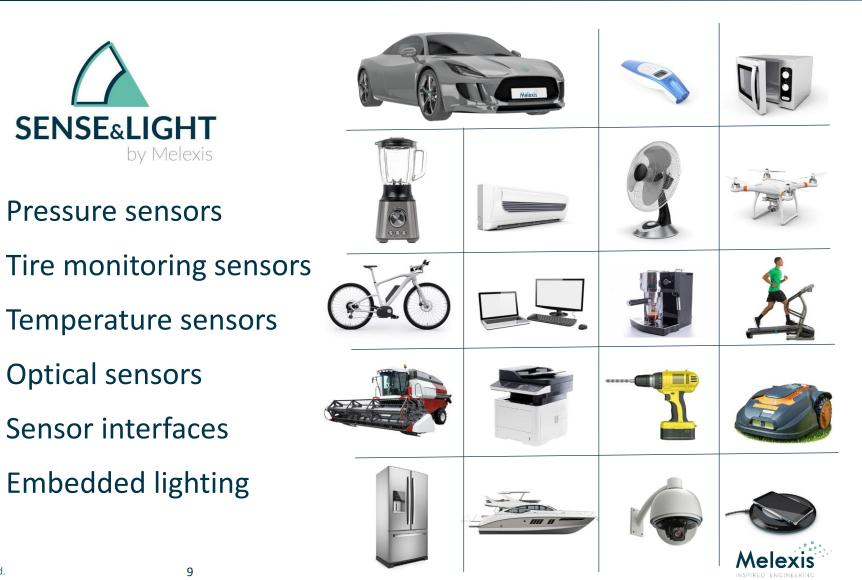
Melexis supplied > 1.7 billion ICs worldwide in 2021





Pressure sensors

- Magnetic position sensors •
- Inductive position sensors
 - Current sensors
 - Latch & switch **Optical sensors**
 - Embedded drivers Sensor interfaces
 - Smart drivers Embedded lighting





MELEXIS ICs SHAPE THE FUTURE







******** 1621]

MELEXIS ICs SHAPE THE FUTURE





MELEXIS ICs SHAPE THE FUTURE

PEOPLE USER EXPERIENCE SAFETY HEALTH

Sol

C

Chassis - body - safety

In-cabin monitoring & gesture control Driver Monitoring (DMS) ADAS / Dashboard GPU cooling Washing Liquid level detection Wiper Rain-light sensor Hood lock switch LED headlight ventilation fan LED and laser headlight control Tire Pressure Monitoring System (TPMS) Smart Tire Sensor Ride height Electrical Power Steering (EPS) Brake light switch Turn signals / stalk-end position Electric parking brake Flap position detection Climate control / HVAC Seat heating and ventilation Seat belt buckle Seat position adjuster Seat lumbar pressure Seat occupant detection Keyless entry Door lock switch Door handle wake up switch Side mirror adjuster Window lift Sunroof In-vehicle networking Interior ambient lighting Interior animated lighting Puddle lights Stop lights Rear lights Tailgate/trunk motor opener Trunk lock switch





18 chips in every new car *

* Melexis shipped on average 18 ICs per car produced worldwide

Powertrain

Traction inverter Battery Monitoring System (BMS) DCDC converter Thermal management Onboard charger (OBC) Accelerator / brake / clutch position Brake fluid level detection Transmission Clutch switch Gear shift Engine cooling fan Water pump Water valves Grille shutter Exhaust Gas Recirculation (EGR) Valve exhaust gas pressure Throttle Crankshaft position Manifold absolute pressure sensor Fuel pump Fuel level

Applications containing Melexis ICs

Disclaimer: Please note this list is not exhaustive and only includes some of the most common applications containing Melexis ICs.

The content of this presentation is CONFIDENTIAL & PROPRIETARY. ALL Rights Reserved.

Automotive - From 10 to 20 (ICs/car) – How?

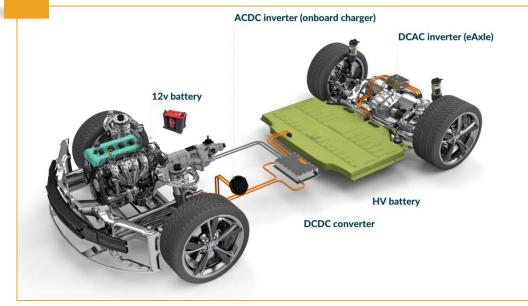




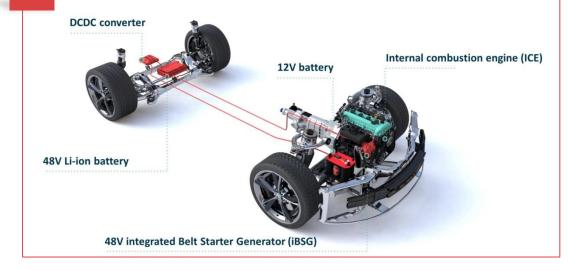
Internal Combustion Engine (ICE + µHEV)



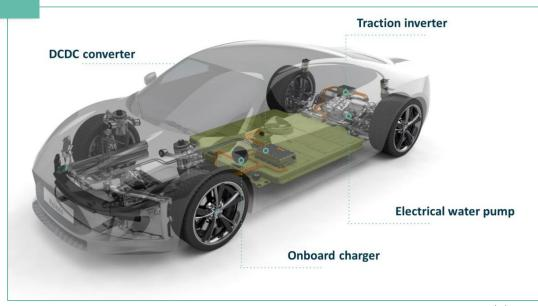
Full Hybrid (fHEV) - Plug-In Hybrid (pHEV)



48 Volt Mild Hybrid (mHEV)



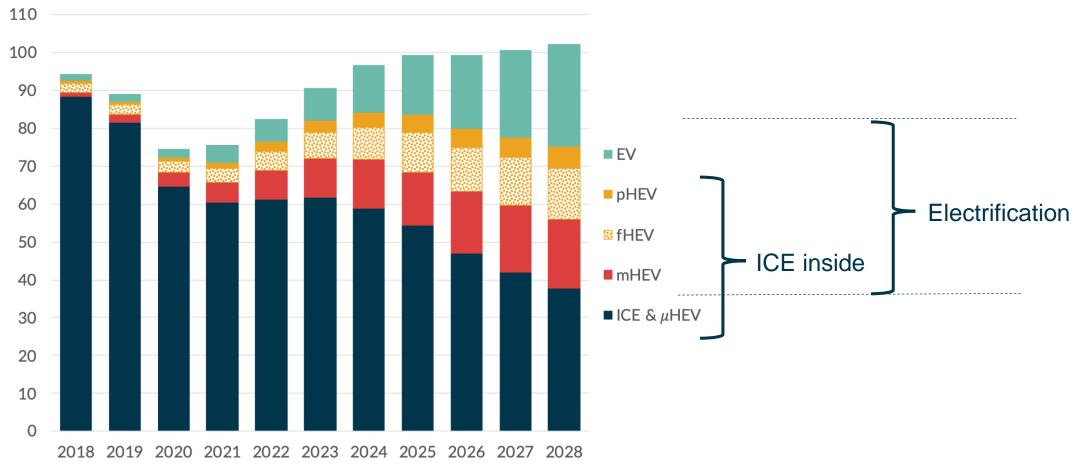
Electric Vehicle (BEV – FCEV)



Melexi

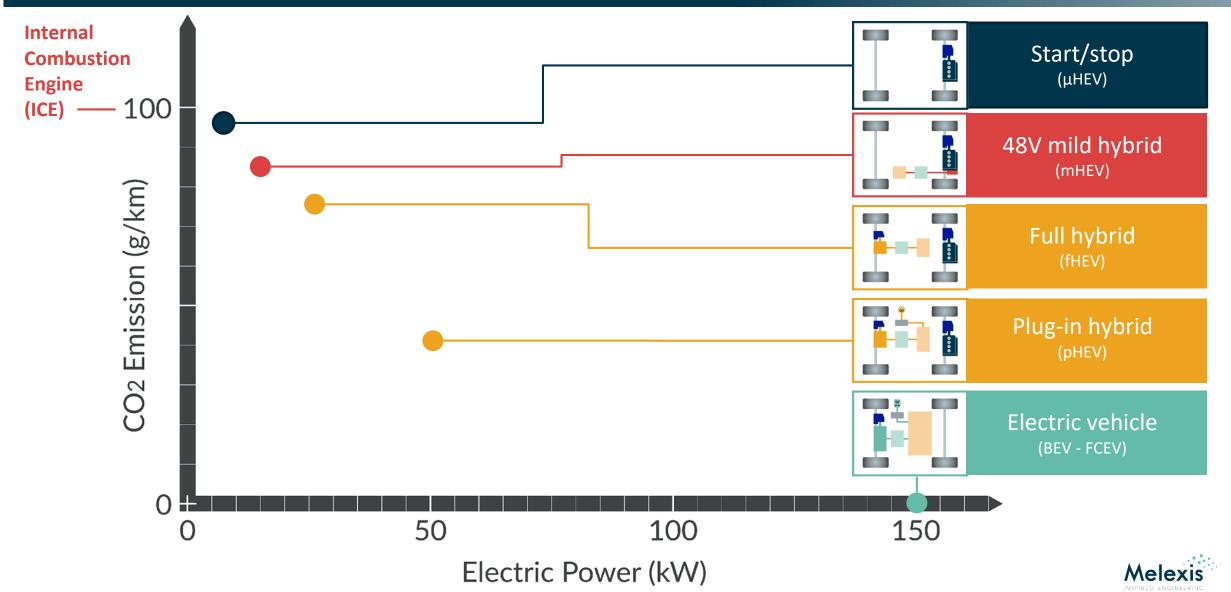
Global vehicle production (million units)

Electrification – Segmentation – Market Split

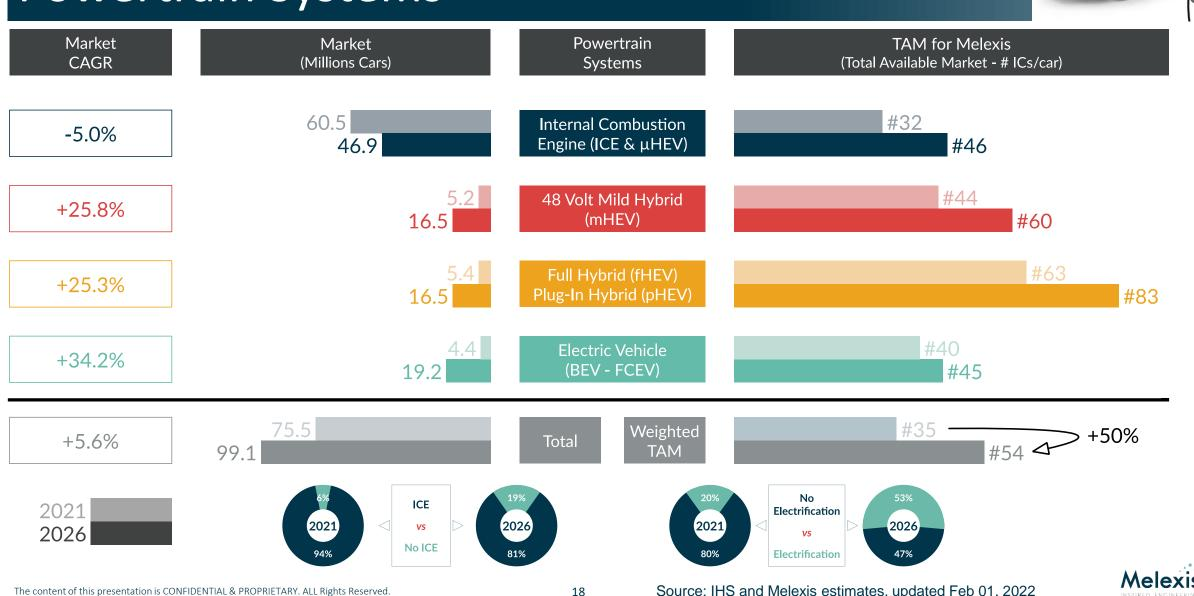




Automotive - From 10 to 20 (ICs/car)



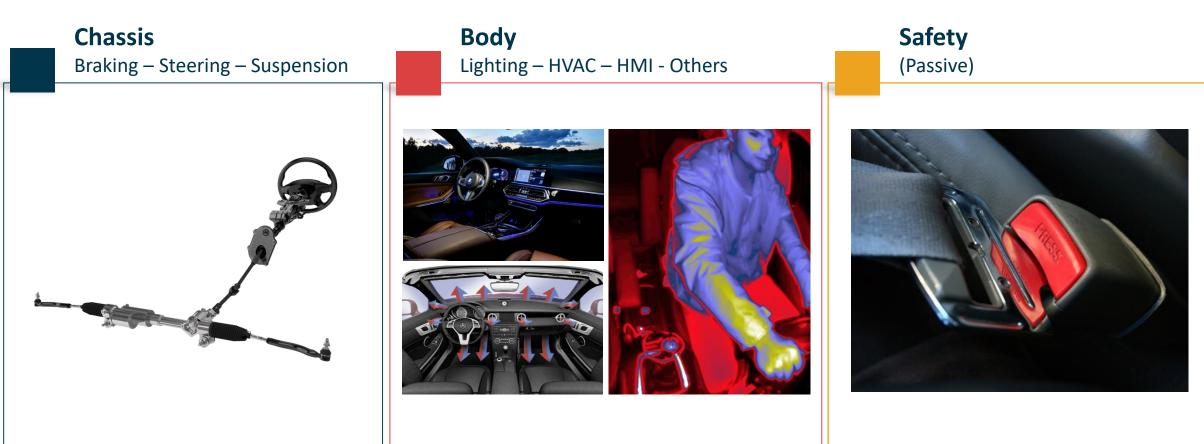
Powertrain Systems



The content of this presentation is CONFIDENTIAL & PROPRIETARY. ALL Rights Reserved.

Source: IHS and Melexis estimates, updated Feb 01, 2022

NSPIRED ENGINEERI



Source visuals: BMW

https://www.autozeitung.de/klimaanlage-auto-wartung-funktion-187651.html http://fertyimg.pw/Cremallera-de-direccin-hidrulica-Nissan-Tecnologia-t.html



Chassis

Body - Safety Systems

<u>Chassis – Body – Safety Systems</u>





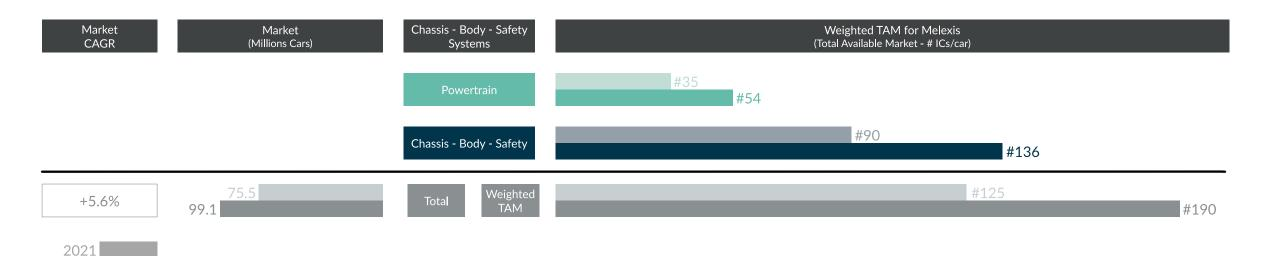


The content of this presentation is CONFIDENTIAL & PROPRIETARY. ALL Rights Reserved.

Melexis in automotive









2026

Volkswagen ID.3/MEB

Chassis - Body - Safety (>28) Powertrain (4)

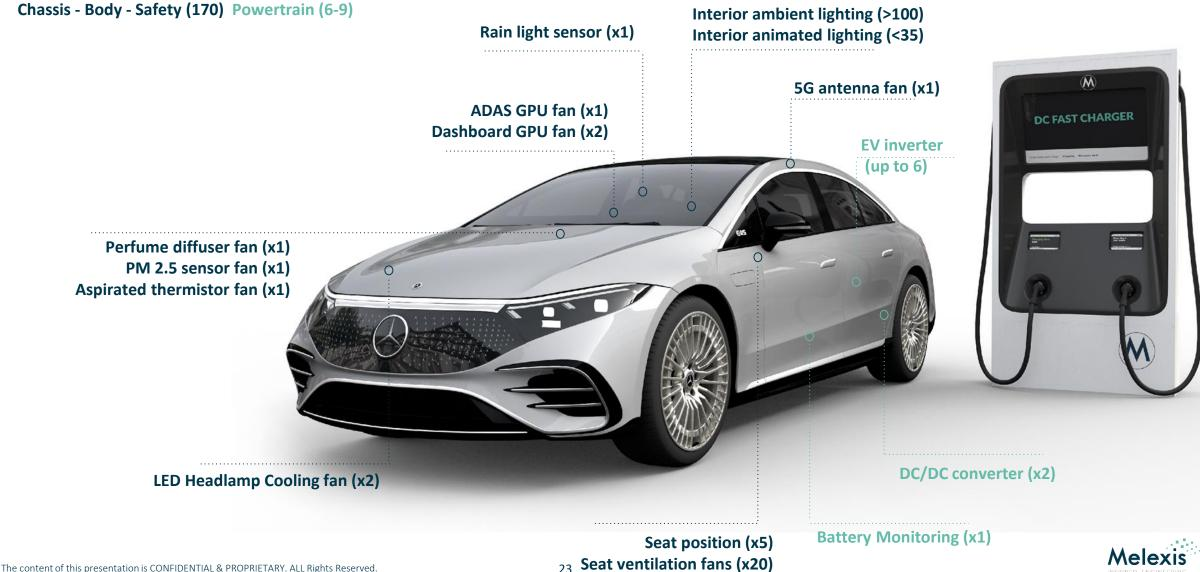


* estimation

The content of this presentation is CONFIDENTIAL & PROPRIETARY. ALL Rights Reserved.



Mercedes EQS / S-Class



The content of this presentation is CONFIDENTIAL & PROPRIETARY. ALL Rights Reserved.

Adjacent - From 10 to 20 (%Revenue) – How?



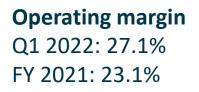


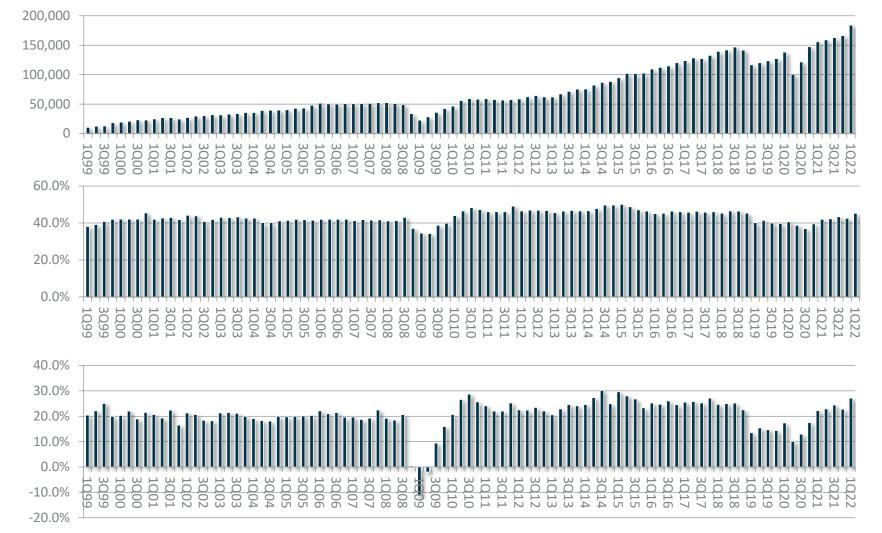
Evolution financials 1999-2022

Turnover

Q1 2022: 184.1 mln EUR FY 2021: 643.8 mln EUR

Gross profit margin Q1 2022: 45.2% FY 2021: 42.5%



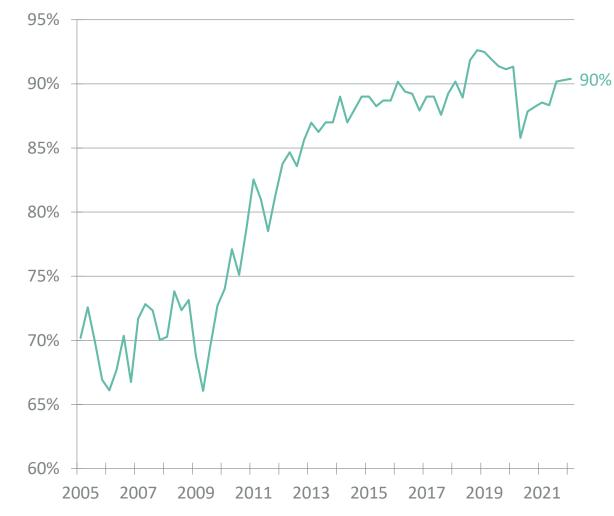




% ASSP sales



% automotive sales



meie

NSPIRED ENGINEERI



26

Q1 2022 results at a glance



Outlook

Melexis expects sales in the second quarter of 2022 to be around 200 million EUR.

For the full year 2022, Melexis expects a sales growth between 18% and 23%, with a gross profit margin of around 45% and an operating margin of around 25% at the midpoint of the sales guidance, all taking into account a EUR/USD exchange rate of 1.09.



Profit & loss

Q1 2022 versus Q1 2021 versus Q4 2021

P&L account (in million EUR)	Q1 2022	% of Sales	Q1 2021	% of Sales	Q4 2021	% of Sales
Sales	184.1	100.0%	155.6	100.0%	166.2	100.0%
Cost of goods sold	-100.9	-54.8%	-90.3	-58.0%	-95.6	-57.5%
Gross margin	83.1	45.2%	65.3	42.0%	70.6	42.5%
R&D	-20.4	-11.1%	-19.7	-12.7%	-20.0	-12.0%
G&A	-9.2	-5.0%	-7.6	-4.9%	-8.8	-5.3%
Selling	-3.7	-2.0%	-3.4	-2.2%	-4.0	-2.4%
EBIT	49.9	27.1%	34.5	22.2%	37.8	22.8%
Net financial result	9.7	5.3%	-2.1	-1.4%	1.9	1.2%
Income taxes	-10.9	-5.9%	-4.6	-3.0%	-6.5	-3.9%
Net profit	48.6	26.4%	27.8	17.8%	33.3	20.0%
Earnings per share	1.20		0.69		0.82	



The content of this presentation is CONFIDENTIAL & PROPRIETARY. ALL Rights Reserved.

Balance sheet

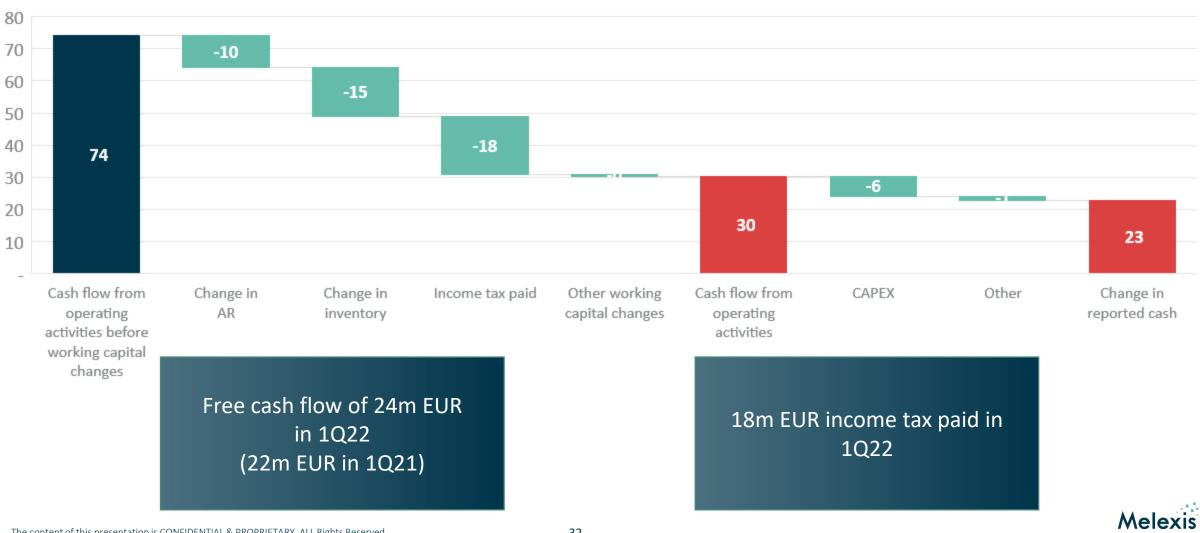
Q1 2022 versus Q1 2021 versus Q4 2021

Balance Sheet (in million EUR)	Q1 2022	Q1 2021	Q4 2021
Total assets	527.3	464.6	461.2
Current assets			
Cash	57.8	76.9	35.0
Inventory	158.3	123.8	144.5
A/R Trade	94.2	74.7	80.2
Non-current assets	162.5	171.3	169.3
Shareholders' equity	437.9	373.9	389.1
Interest bearing debt	0.0	30.0	0.0
Long term	0.0	30.0	0.0
Short term	0.0	0.0	0.0



Q1 2022 cash flow

Mln. EUR

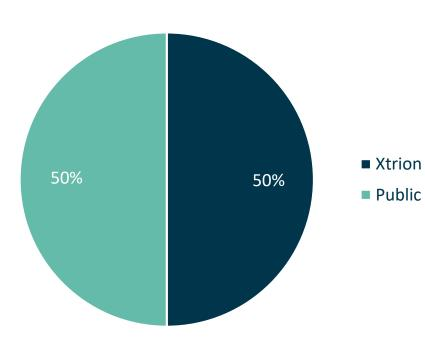


Dividend yield	Gross dividend (EUR	
	2005	0.50
Based on average share price	2006	0.50
EUR	2007	0.60
3.00 9%	2008	0.60
8%	2009	0.00
2.50 - 7%	2010	0.30
2.00 6%	2011	0.60
	2012	0.65
1.50	2013	0.70
	2014	1.00
1.00	2015	1.90
0.50	2016	2.00
- 1%	2017	2.10
	2018	2.20
1999 2000 2001 2005 2005 2005 2016 2011 2014 2015 2015 2015 2015 2015 2016 2015 2015 2016 2015 2016 2017 2016 2017 2016 2017 2017 2017 2016 2017 2017 2017 2017 2017 2017 2017 2017	2019	1.30
	2020	2.20
Dividend (EUR) Capital reduction (EUR)	(**) 2021	2.60
Yearly dividend return (%) — Average dividend return (%)	(**) 1.30 final div payable as from N	

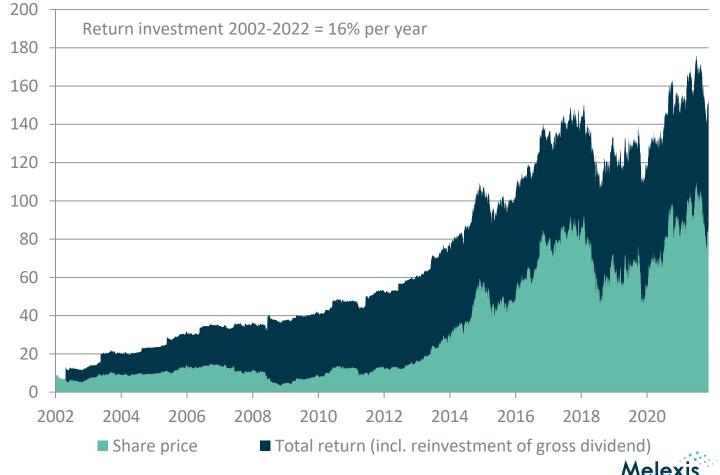


Shareholders structure & shareholder return

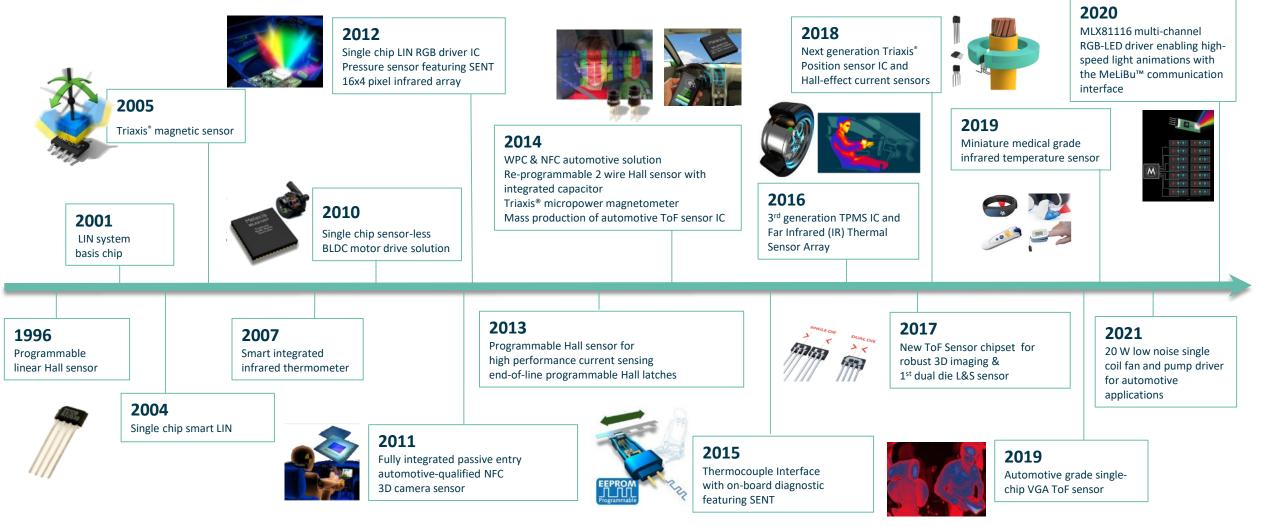
Shareholder structure on 31 March 2022



Shareholder Return 2002-2022



Industry firsts from Melexis





Melexis Investor Relations

Karen van Griensven ^{CFO}

Valerie Kerfs IR Professional investor@melexis.com

+32 (0)13 67 07 79

