


Presentation results FY18



What do we do?

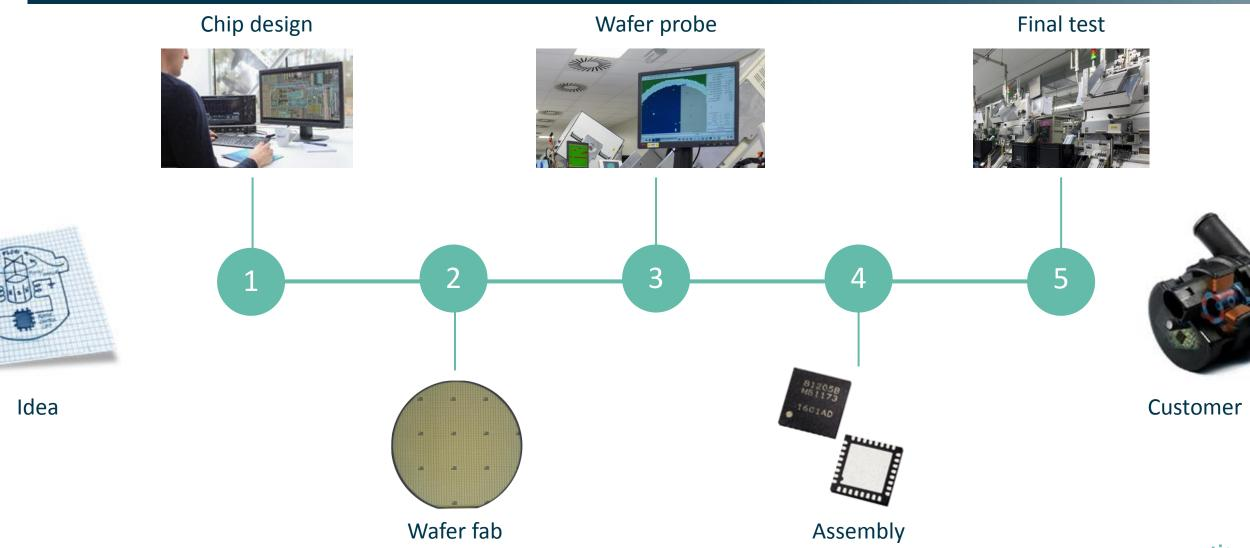




We create innovative micro-electronic solutions for the best imaginable future



Typical process flow



SUSTAINABILITY AT HEART

Our environmental policy is based on four principles



Melexis strategy

Focus on *innovation* in automotive and adjacent markets

Leadership in sensing and driving solutions to our customers' advantage





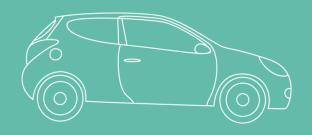
Common denominator: sensing & driving is everywhere



Melexis supplied in 2018 worldwide > 1.4 billion ICs with an average of 11 ICs / car

Sense & Drive

- Magnetic position sensors
- Inductive position sensors
- Current sensors
- Latch & switch
- Embedded drivers
- Smart drivers

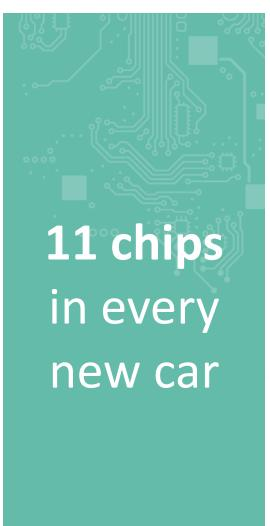


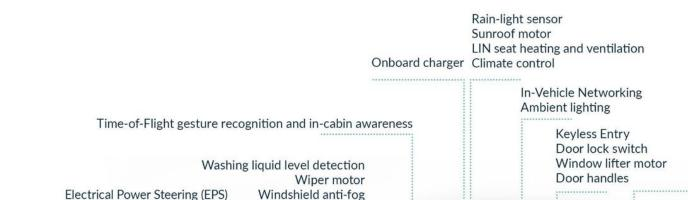


Sense & Light

- Pressure sensors
- Tire monitoring sensors
- Temperature sensors
- Optical sensors
- Sensor interfaces
- Embedded lighting







Hood lock switch Engine cooling fan AWD torque distribution Grill shutter

Exhaust Gas Recirculation (EGR) Valve

Air conditioner flap position detection

Pedal, Throttle, crankshaft,... position

Manifold absolute pressure sensor

Auxiliary BLDC Water Pump

on ter

Exhaust gas pressure

Transmission

LED headlight ventilation fan LED and laser headlight control LIDAR Seat belt buckle sensor Seat adjuster motor Seat ventilation Seat occupant detection Universal RF Remote Control

Side mirror adjuster motor

Tire Pressure Monitoring System (TPMS) Ride height Body control

Clutch switch
Gear shift
Brake Light switch
Brake Fluid level detection
Accelerator/brake/clutch position

Traction motor inverter

Trunk lock switch
Tailgate/trunk motor opener

Stop lights Turn signals Puddle lights Rear lights

Electric parking brake

Battery monitoring system
Battery thermal management
DCDC converter

Fuel pump

Fuel level



Over 1500 people on 3 continents



Sales & Applications

Belgium – Ieper, Tessenderlo Greater China – Shanghai France – Grasse, Paris Germany – Erfurt, Dresden Japan – Yokohama USA – Nashua, Detroit, San Jose South Korea – Seoul Switzerland - Bevaix



Manufacturing

Belgium – Ieper Bulgaria – Sofia

France – Corbeil-Essonnes

Germany – Erfurt

Malaysia - Kuching



Research & Development

Belgium – Ieper, Tessenderlo Philippines – Manila

Bulgaria – Sofia

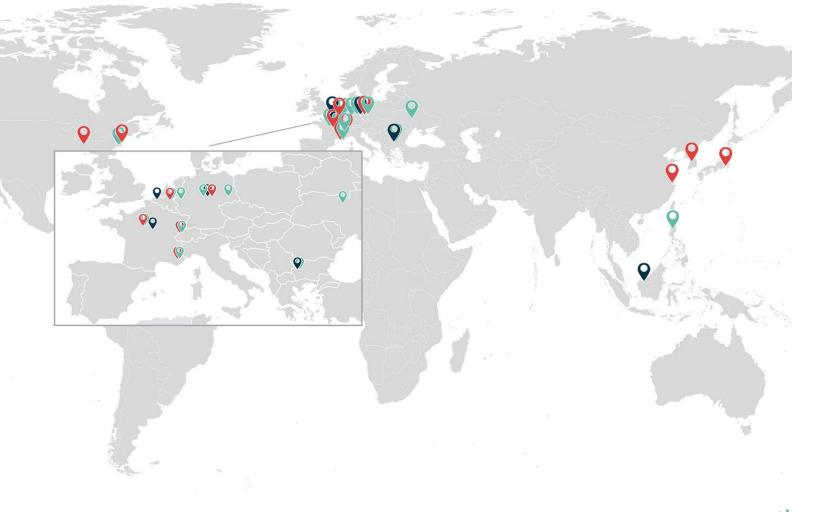
Switzerland - Bevaix

France – Grasse, Paris

Ukraine – Kiev

Germany – Erfurt, Dresden, Düsseldorf

USA – Nashua





Automotive market trends 2018-2022

Semiconductor content in cars **CAGR 2-6%**

> CAGR 2018-2022: 5.3% (SA Oct 2018)

Vehicle assembly



Automotive semiconductor demand **CAGR 5-9%**

CAGR 2018-2022: 7.5% (SA Oct 2018)





CAGR 2-4%

CAGR 2018-2022: 2.6% (LMC Automotive Q3 2018)

Melexis vs Automotive Trends

Melexis enables edge sensing & edge driving

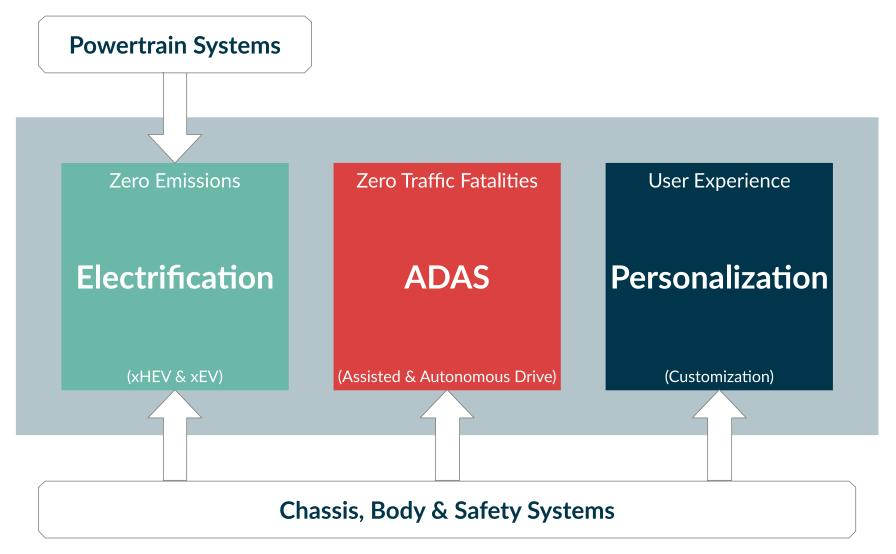
Melexis engineers small, smart

Sensing and Driving nodes

supporting
in-vehicle edge computing systems



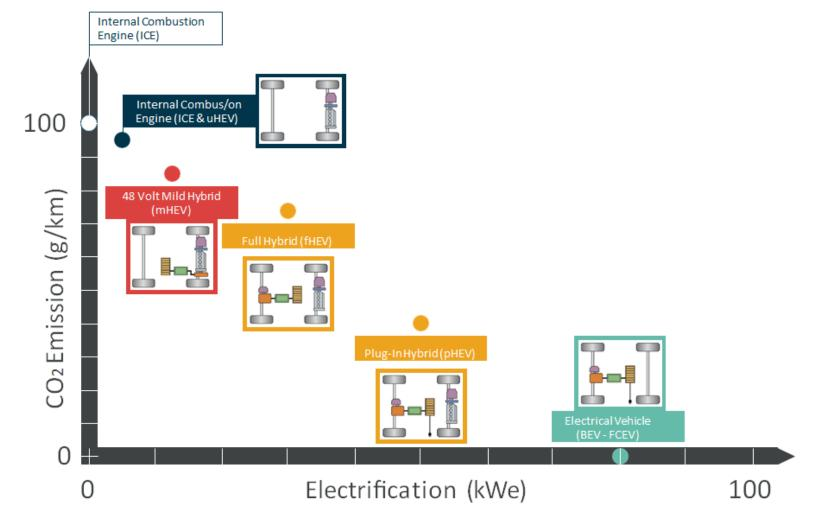
Melexis vs Automotive Trends





Powertrain Systems

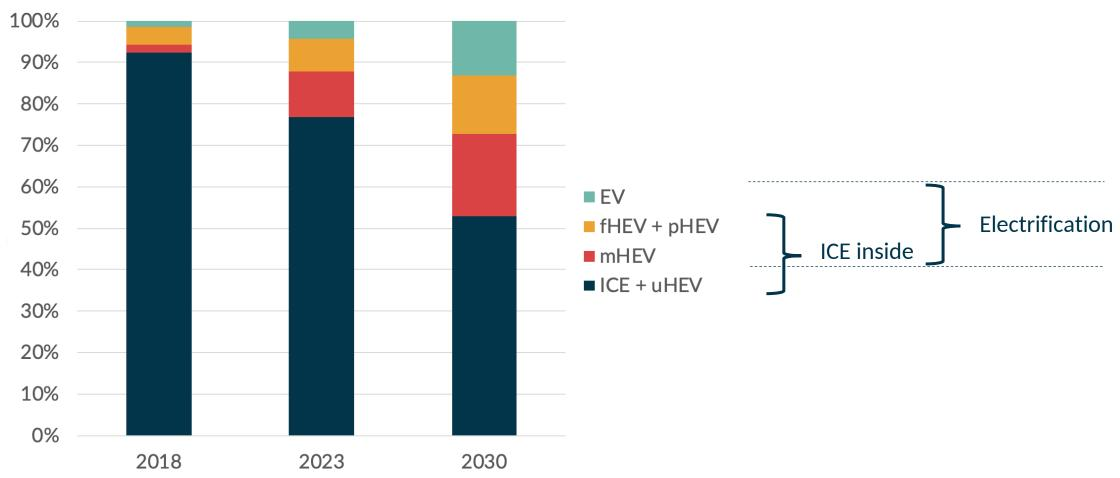
Levels of Electrification





Powertrain Systems

Electrification - Segmentation - Market Split

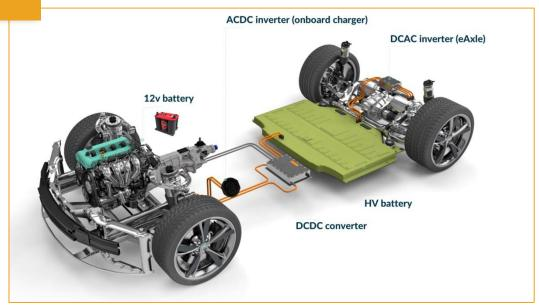




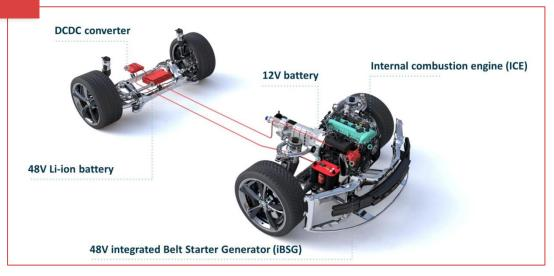
Internal Combustion Engine (ICE + uHEV)



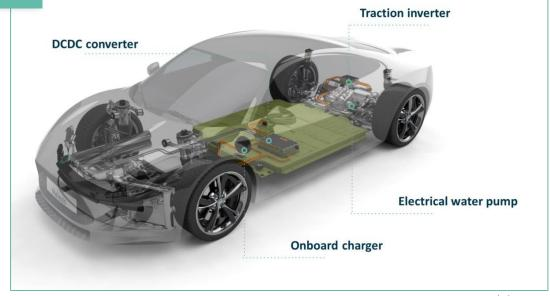
Full Hybrid (fHEV) - Plug-In Hybrid (pHEV)



48 Volt Mild Hybrid (mHEV)



Electrical Vehicle (BEV – FCEV)



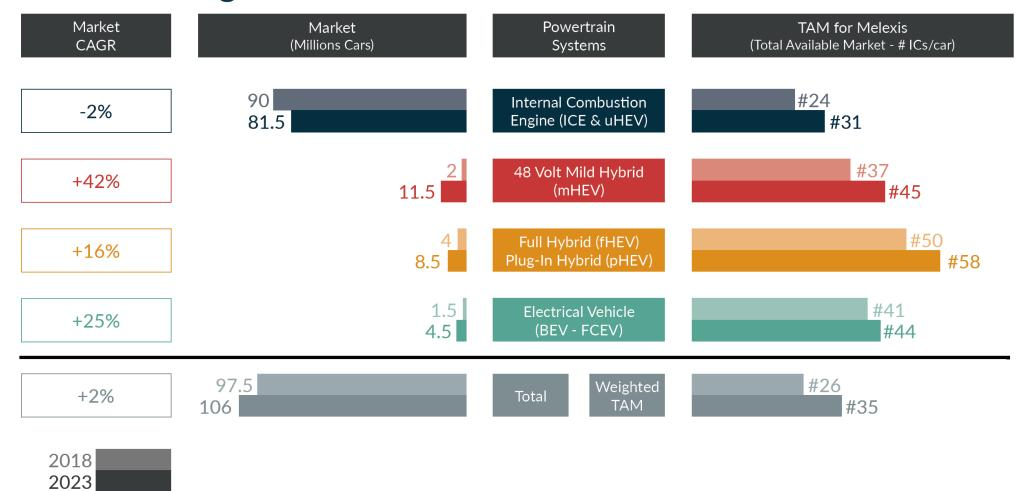


15

Powertrain Systems



Electrification – Segmentation – TAM





Chassis

Breaking – Steering – Suspension



Body

Lighting – HVAC - Others



Safety

(Passive)



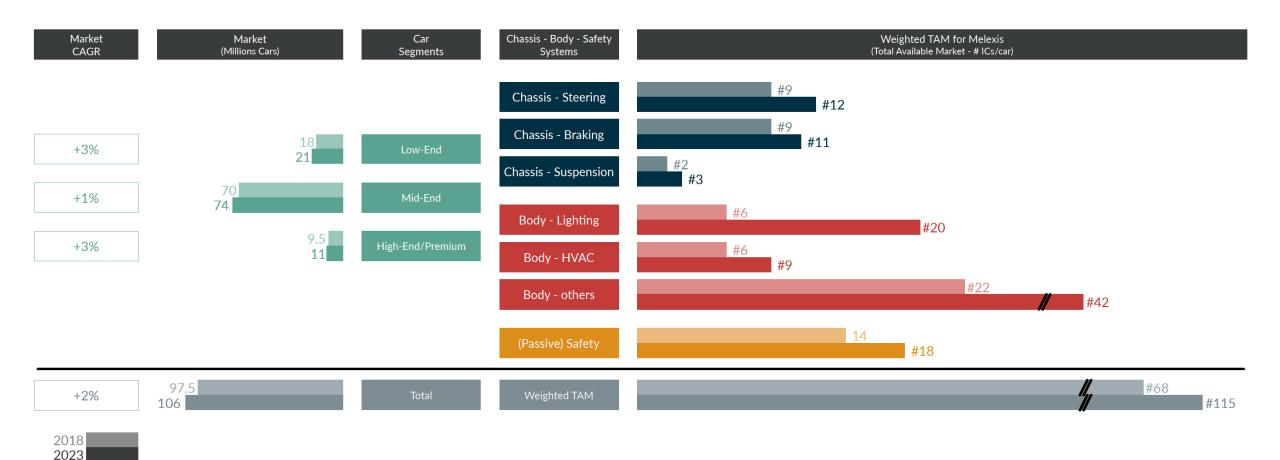
Source visuals: BMW

https://www.autozeitung.de/klimaanlage-auto-wartung-funktion-187651.html http://fertyimg.pw/Cremallera-de-direccin-hidrulica-Nissan-Tecnologia-t.html



Chassis – Body – Safety Systems

Segmentation - TAM

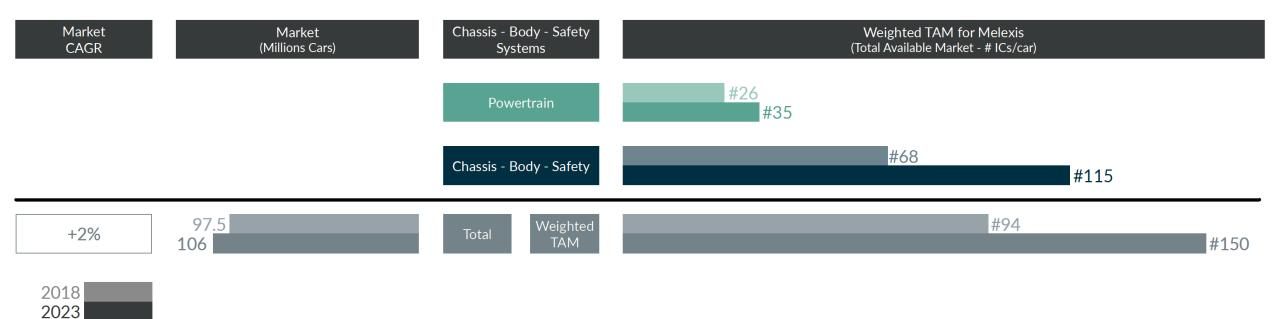




Melexis in automotive









BMW 530e





Melexis beyond automotive

Sensors & drivers for similar challenges

- White goods Focus on CO2
- Motorcycles and e-bikes
- Industry 4.0 Closed loop control
- Robotics Focus on autonomy
- Drones
- Thermal information People detection
- Environmental imaging
- Industrial position sensing
- Power monitoring & motor control



























Our market position



Automotive semiconductors

14



Automotive sensors

4



Magnetic sensors

#3



Magnetic position sensors

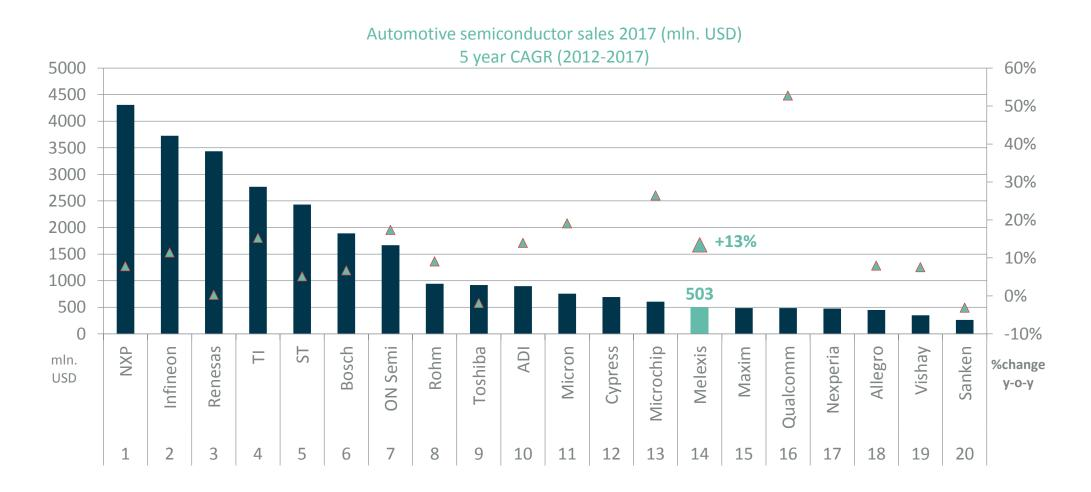
Latch & switch

Ambient lighting

1



Melexis ranking 14th in automotive semiconductor





Melexis ranking 4th in automotive sensors

Automotive sensor sales 2017 (mln. USD) 5 year CAGR (2012-2017)





Evolution financials 2000-2018

Turnover

Q4 2018: 141.6 mln EUR FY 2018: 569.4 mln EUR

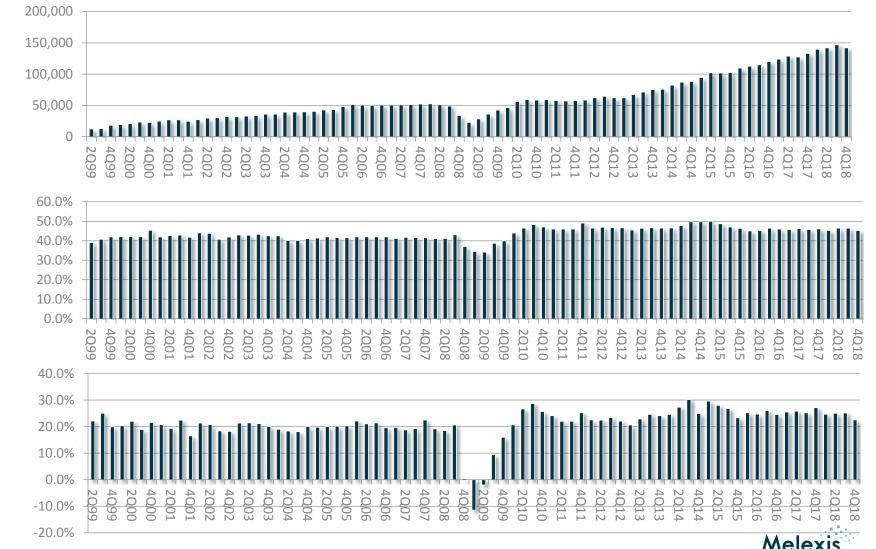
Gross profit margin

Q4 2018: 45.3% FY 2018: 45.9%

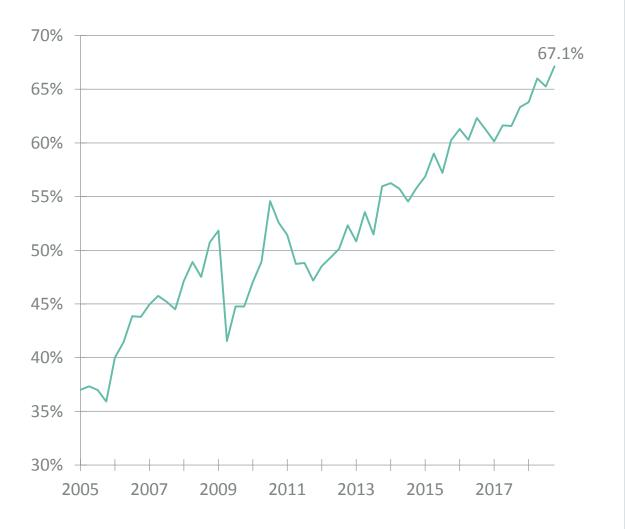
Operating margin

Q4 2018: 22.5%

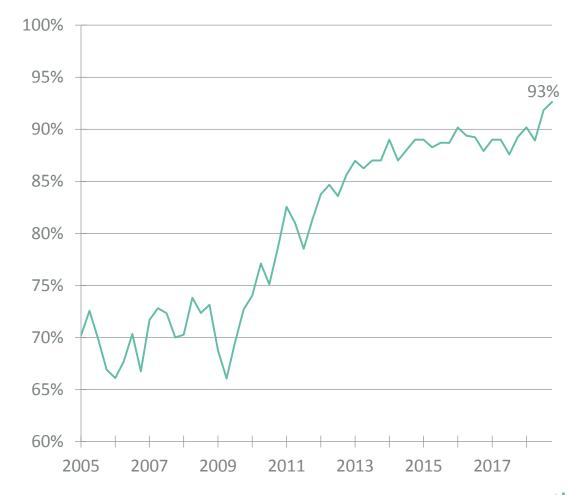
FY 2018: 24.3%



% ASSP sales



% automotive sales





FY 2018 results at a glance

Sales 569.4m EUR

+11% Y-o-Y

Net result
2.86 EPS
115.5m EUR
+4% Y-o-Y

Gross margin

45.9% 261.1m EUR

+11% Y-o-Y

Oper. cash flow

(before wcap change) 175.3m EUR +14% Y-o-Y **Operating result**

24.3%

138.5m EUR +4% Y-o-Y

Net debt 0.4m EUR

Outlook

Melexis expects sales in the first quarter of 2019 to be in the range of 112-118 million euro, with a gross profit margin around 41% and an operating margin around 13% at the midpoint of the sales guidance.

Melexis expects its full year 2019 sales level to remain below the previous year. Gross profit margin is expected to be around 43% taking into account a EUR/USD exchange rate of 1.15.

Profit & loss

FY 2018 versus FY 2017

P&L account (in million EUR)	FY 2018	% of Sales	FY 2017	% of Sales
Sales	569.37	100.0%	511.66	100.0%
Cost of goods sold	-308.23	-54.1%	-276.27	-54.0%
Gross margin	261.14	45.9%	235.40	46.0%
R&D	-78.01	-13.7%	-69.48	-13.6%
G&A	-30.07	-5.3%	-23.84	-4.7%
Selling	-14.58	-2.6%	-11.66	-2.3%
Other operating result		0.0%	2.19	0.4%
EBIT	138.49	24.3%	132.61	25.9%
Net financial result	0.25	0.0%	3.38	0.7%
Income taxes	-23.29	-4.1%	-25.03	-4.9%
Net profit	115.45	20.3%	110.96	21.7%
Earnings per share	2.86		2.75	



Balance sheet

Q4 2018 versus Q4 2017

Balance Sheet	4Q 2018	4Q 2017
Total assets	428.0	403.4
Current assets	240.4	254.3
Cash	34.5	75.5
Inventory	120.6	97.6
A/R Trade	75.2	68.8
A/R from related parties	0.2	0.4
Non-current assets	187.6	149.0
Shareholders' equity	326.1	294.3
Interest bearing debt	35.0	15.1
Long term	34.0	9.0
Short term	1.0	6.1



Dividend yield

Based on average share price



(EUR) 2002 0.50 2003 0.50 (*) 2004 1.00 0.50 2005 2006 0.50 2007 0.60 0.60 2008 2009 0.00 2010 0.30 2011 0.60 2012 0.65 2013 0.70 2014 1.00 2015 1.90 2.00 2016 2017 2.10 (**) 2018 2.20 incl. 0.72 cap.decr (**) 0.90 final dividend

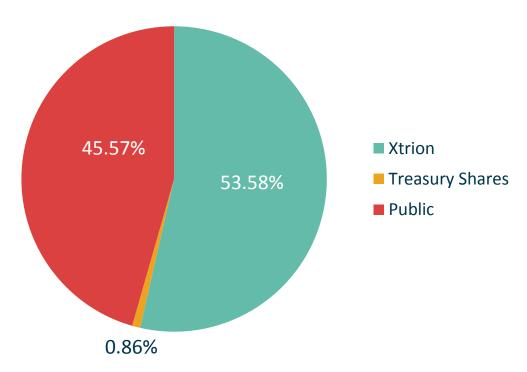
payable as from April 26, 2019

Gross dividend per share

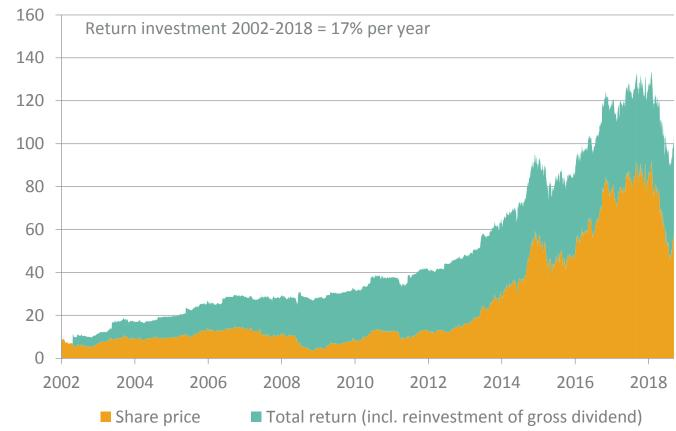


Shareholders structure & shareholder return





Shareholder Return 2002-2018





Melexis Investor Relations

Karen van Griensven CFO

Geert Reynders

Investor Relations

Hilde Noels

Investor Relations Assistant

Joren Vanvelk
Financial Analyst

investor@melexis.com

+32 (0)13 67 07 79

